

#### WELCOME!

You are now part of one of the world's most exciting sports events. The Rio 2016 Paralympic Games Spectator Guide brings tips and important information to enable you to make the most of this great party. Enjoy your reading!



# Wheelchain 6asket6all

### **GOLDEN TIPS**

What you need to know to enjoy every single moment of the Rio 2016 Games

- Before leaving, **check out the latest information** about the Games on **rio2016.com**
- Do not forget your tickets and check the date, time and place of competitions on the website before leaving. Get more tickets on rio2016.com/en/tickets
- Check the weather forecast and prepare yourself accordingly
- **Use public transport.** It is not possible to park at the competition venues and their surroundings
- Plan your trip. Transport systems and competition venues will be crowded. It can take you a while to go back and forth!
- Arrive early: this venue opens one and a half hour before the competition gets underway.
   If the session has already started, you may have to wait for a break to enter. Check out this information at rio2016.com/en/venues
- You will go through a security check with X-ray equipment. Forbidden or restricted items will be collected and not returned. Check the complete list on rio2016.com/en/venues

- Avoid carrying bags to speed up your entrance.
  If necessary, choose the smaller ones that you can put on your lap or under the seat
- Identify children and other special cases with bracelets made available at the public information desks
- Look for the **Rio 2016 team** members wearing **green** they are there to **help you!**
- It is forbidden to smoke at the competition venues. There are designated smoking areas. Get more information with the volunteers or at the public information desks
- This Guide has a map with the services available at the venues
- Within Rio 2016 venues, payments can only be made in cash or Visa debit, credit or pre-paid cards
- Download the official app on rio2016.com/en/app and stay tuned to everything that happens during the Games
- Bring your energy and support. Let's make it an unforgettable party!

TM/© Rio 2016 (2016) - All rights reserved. This Guide is exclusively for educational, informational and referential purposes. Available for download in Portuguese, English and Spanish on the website rio2016.com/en/spectator-guide. All maps and information are subject to change without prior notice. Selling and reproducing are forbidden.

#### LEARN MORE ABOUT RIO

Nature, culture and gastronomy are permanent attractions in the city, which has been welcoming more and more tourists with open arms. The Olympic City is ready to welcome visitors arriving for the Rio 2016 Games and is preparing an amazing programme for the Live Sites installed at strategic locations in the city, where you can watch the Games broadcast and enjoy a vast cultural programme.

Go to the <u>visit.rio</u> portal and discover the wonders of Rio de Janeiro.

#### **SUSTAINABILITY**

Do your part and dispose of your rubbish appropriately. Use the coloured recycling collectors provided: they benefit recycling cooperatives, generating social inclusion and new businesses.

#### **ACCESSIBILITY**

Individuals with an impairment or reduced mobility, such as obese people, senior citizens, pregnant and breastfeeding women and people with small children are entitled to preferential service when accessing venues and on services offered to Games' spectators. Exclusive services intended for this audience are also available at all venues. Get more information with the volunteers or at the public information desks.

#### **FORMS OF PAYMENT**

VISA In recognition of its long-standing support to the Paralympic Games, only Visa cards (debit, credit or prepaid) and cash are accepted for purchases at Rio 2016 venues.

#### **CONTACT US**

An open channel to listen to you. Call centre: + 55 (21) 3004-2016\* rio2016.com/en/contact

\*Price of a local call if calling from Brazil. Price of a call to Rio de Janeiro if calling from overseas.



### UNDERSTANDING THE SPORT

# Rio2016

#### **HOW IT ALL BEGAN**

The sport originated in the United States in 1946, when Second World War veterans started playing an adapted version of basketball using wheelchairs. Meanwhile, in England, veterans also used wheelchairs to play *netball* – an older version of the competition – at the Spinal Rehabilitation Hospital in Stoke Mandeville, the birthplace of the Paralympic Movement.

Wheelchair basketball crossed the Atlantic in the mid-1950s, when the Americans took part in the Stoke Mandeville Games. the precursor to the Paralympic Games. The sport was played in the first edition of the event, in Rome in 1960, and has been in all editions since.

#### **ABOUT THE COMPETITION**

Wheelchair basketball is similar to the Olympic event in several aspects: court size (28m long by 15m wide), basket height (3.05m), and match time (four 10-minute quarters) are identical. However, the player must bounce, shoot or pass the ball to a teammate every two chair pushes. To ensure equality among athletes, the wheelchairs are have specific maximum measures.

Before the ball is thrown up, referees check whether chair wheel diameters and seat and footrest heights meet regulations. Cushions up to 10cm thick are allowed, as are objects and belts to fasten the athlete to the wheelchair.

#### DID YOU KNOW?

In the film "Live Flesh," from the Spanish director Pedro Almodóvar, the character played by Javier Bardem, one of the plot's lead actors, is shot in the back and becomes a wheelchair basketball athlete, playing in the Barcelona 1992 Paralympic Games for the Spanish team.



#### PROGRAMME\*

SEPTEMBER		SESSIONS					
		RIO OLYMPIC ARENA			CARIOCA ARENA 1		
07	WED						
08	THU	09:30 13:30	15:15 19:15	21:00 22:45	10:00 14:00	15:45 19:45	21:30 23:15
09	FRI	09:30 13:30	15:15 19:15	21:00 22:45	10:00 14:00	15:45 19:45	21:30 23:15
10	SAT	09:30 13:30	15:15 19:15	21:00 22:45	10:00 14:00	15:45 19:45	21:30 23:15
11	SUN	09:30 13:30	15:15 19:15	21:00 22:45	10:00 14:00	15:45 19:45	21:30 23:15
12	MON	09:30 15:45	17:15 23:30		09:00 17:30		
13	TUE	09:30 13:30	15:15 19:15	21:00 22:45			
14	WED	09:30 13:30	15:15 19:15	21:00 22:45			
15	THU	09:30 13:30	15:15 19:15	21:00 22:45			
16	FRI	09:30 13:30	5 15:15 19:15				
17	SAT	09:30 13:30	5 15:15 19:15				
18	SUN						

<sup>\*</sup> Information subject to change without prior notice.

#### **EVENTS**

M	Men's tournament
•	Women's tournament

264 athletes/144 men and 120 women









Sessions with victory ceremonies are in bold.

### PLANNING YOUR TRIP

# Rio2016...

#### ARRIVING AT THE PARK

Carioca Arena 1 and Rio Olympic Arena are located at Barra Olympic Park, considered the heart of the Games, which will become a sporting benchmark for the country bringing together cutting-edge competition venues. Check out how to get there:

BRT - JD. OCEÂNICO X CENTRO OLÍMPICO > CENTRO OLÍMPICO TERMINAL/MORRO DO OUTEIRO 11min walk/800m

**BRT** - RECREIO X VILA MILITAR > MORRO DO **OUTEIRO STATION** 11min walk/800m

**BRT** - MADUREIRA X ALVORADA PARADOR/ EXPRESSO > RIO 2 STATION **BRT** - FUNDÃO X ALVORADA EXPRESSO > RIO 2 **STATION** 11min walk/800m

Accessible station - Centro Olímpico Terminal, Morro do Outeiro and Rio 2 stations are accessible. From Centro Olímpico station there is an accessible auxiliary shuttle service available for the convenience of people in wheelchairs or with reduced mobility. Learn more about public transport accessibility during the Games at visit.rio.

#### ATTENTION!

- Make sure you check the competition schedule and public transport stations
- Buy in advance the Cartão dos Jogos (transport card). Some stations are only available for transport card and ticket holders
- Learn more about Cartão dos Jogos and public transport at visit.rio
- Check the venue entry locations and pay attention to the signs at the stations
- After the competition, check the venue exits and public transport access signs
- Walking times are estimated based on the average speed of 1.2m/s

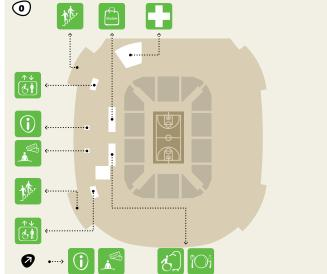
- Carioca Arena 1
- Rio Olympic Arena
- Entry or exit
- ---- Spectator way
- **BRT** station
- Accessible station
- Station with accessible auxiliary shuttle



# Wheelchain basketball

# DISCOVERING THE VENUE







1



















Spectator medical post

Extra accessible toilet

Baby changing

Food and beverage

Rio 2016 Store

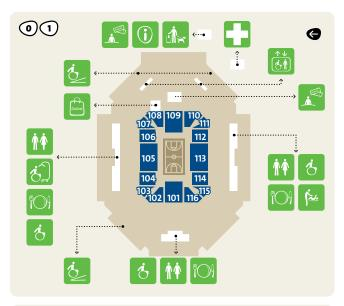
Toilets - accessible, women's and men's - are available at all levels.

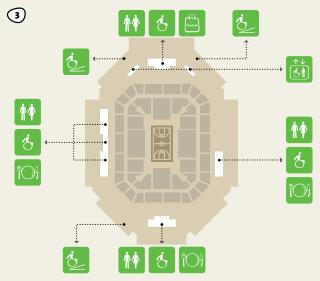


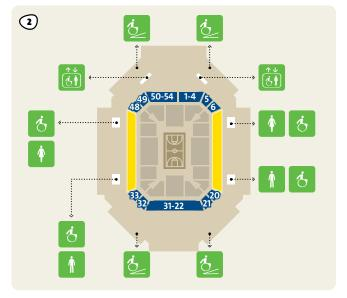
## DISCOVERING THE VENUE

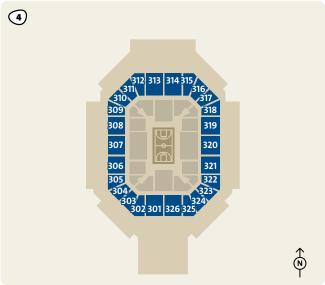


- Entry
- Level
- Stands
- Carioca hospitality
- Ramp
- Elevator
- Ticket resolution office
- Public information
- Spectator medical post
- † Toilets
- ♠ Women's toilet
- Men's toilet
- Accessible toilet
- Extra accessible toilet
- Baby changing
- Dog relief area
- Food and beverage
- Rio 2016 Store











WORLDWIDE PARALYMPIC PARTNERS











OFFICIAL SPONSORS























OFFICIAL SUPPORTERS













OFFICIAL SUPPLIERS

Casa da Moeda do Brasil Ceg EF Education First OFF! Ottobock 3 Corações

GOVERNMENTAL PARTNERS





